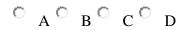
Road Signs Seven

1) This sign illustrates which of the following:

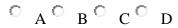
- [A] Freeway starts 120m ahead
- [B] Freeway ends 120m ahead
- [C] Diversion and addition of lanes in 120m
- [D] Diversion and addition of lanes for 120m






2) This sign illustrates which of the following:

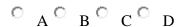
- [A] No parking and a vehicle tow away zone
- [B] No parking of goods vehicles otherwise they will be towed
- [C] Tow away zone for vehicles only
- [D] Tow away zone for all vehicles





3) This sign illustrates which of the following:

- [A] No parking and a vehicle tow away zone
- [B] No parking of goods vehicles otherwise they will be towed
- [C] Tow away zone for all vehicles except when permit is visible
- [D] Tow away zone for all vehicles with permits





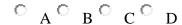
4) This sign illustrates which of the following:

- [A] This area is reserved for taxis only
- [B] Taxis permitted



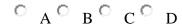


- [C] An important sign if you do not drive a taxi
- [D] This area is reserved for taxis with meters only



5) This sign illustrates which of the following:


- [A] Winding road ahead for 15km vehicles travel at 40km/h
- [B] Sharp bends ahead for 15km vehicles travel at 40km/h
- [C] People ahead vehicles travel at 40km/h for 15km
- [D] People and vehicles ahead for 15km vehicles travel at 40km/h





6) This sign illustrates which of the following:

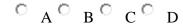
- $[A] \begin{tabular}{l} You should decrease the speed of your vehicle \end{tabular}$
- [B] You should increase the speed of your vehicle
- [C] Directs you to the nearest freeway turn off



- $[D] \begin{tabular}{l} You should slow down if you plan to turn off the freeway \end{tabular}$
 - \circ A \circ B \circ C \circ D

7) This sign illustrates which of the following:

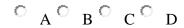
- [A] The end of a Dual-Carriageway
- [B] The end of a Single-Carriageway
- [C] The beginning of a Dual-Carriageway
- [D] The beginning of a new Freeway





8) This sign illustrates which of the following:

- [A] The end of a Dual-Carriageway
- [B] The beginning of a Single-Carriageway
- [C] The beginning of a Dual-Carriageway
- [D] The end of a new Freeway





9) This sign illustrates which of the following:

- $[A] \frac{\mbox{Winding road for 1.5 km all vehicles drive cautiously, Heavy vehicles}}{\mbox{engage lower gear}}$
- [B] Winding road for 1.5 km all vehicles drive cautiously
- [C] Heavy vehicles for the next 1.5 km
- [D] Winding and steep road for the next 1.5 km





10) This sign illustrates which of the following:

- [A] Access allowed for goods vehicles only
- [B] Access allowed for all vehicles between the specified times
- [C] Access allowed for all goods vehicles between the specified times
- [D] Access forbidden for all vehicles at all times

